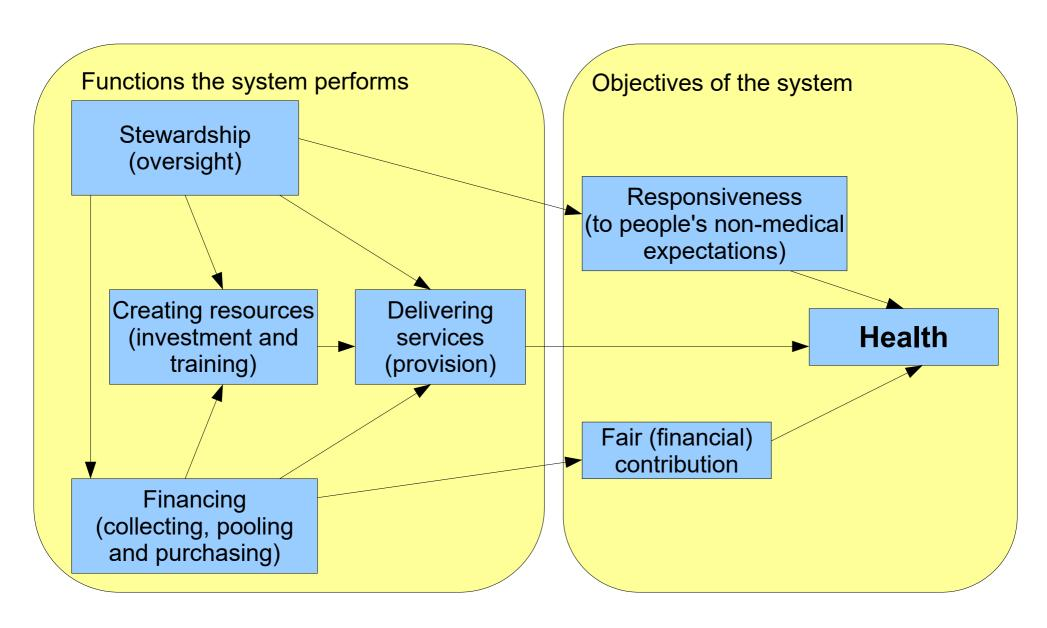
Health systems -- overview

- WHO (2000) World Health Report 2000 Health Systems: Improving Performance. https://www.who.int/whr/2000/en/
- Arts WA, Gelissen J (2002) Three worlds of welfare capitalism or more? A state-of-theart report. Journal of European Social Policy, 12 (2): 137-158. https://journals.sagepub.com/doi/10.1177/0952872002012002114
- Polikowski M, Santos-Eggimann B (2002) How comprehensive are the basic packages of health services? An international comparison of six health insurance systems. Journal of Health Services Research and Policy, 7(3): 133-142. https://www.jstor.org/stable/26749756
- Joumard I, André C, Nicq C (2010) Health Care Systems: Efficiency and Institutions.
 OECD Economics Department Working Papers, No. 769, OECD Publishing.
 https://doi.org/10.1787/5kmfp51f5f9t-en
- Kruk ME, Gage AD, Arsenault C, Jordan K, Leslie HH, Roder-DeWan S, Adeyi O, et al. 2018. "High-Quality Health Systems in the Sustainable Development Goals Era: Time for a Revolution." The Lancet Global Health 6 (11): e1196–1252. https://doi.org/10.1016/S2214-109X(18)30386-3.
- Kieny MP, Bekedam H, Dovlo D, Fitzgerald J, Habicht J, Harrison G, Kluge H, et al. 2017. "Strengthening Health Systems for Universal Health Coverage and Sustainable Development." Bulletin of the World Health Organization 95 (7): 537–39. https://doi.org/10.2471/BLT.16.187476.

Definition of health systems


- WHO (2000)
 - In today's complex world, it can be difficult to say exactly what a health system is, what it consists of, and where it begins and ends. This report <u>defines</u> a *health system* to <u>include all the activities whose primary purpose is to promote, restore or maintain health</u>.
 - **Formal health services**, including the professional delivery of personal medical attention, are clearly within these boundaries. So are **actions** by traditional healers, and all use of medication, whether prescribed by a provider or not. So is **home care** of the sick, which is how somewhere between 70% and 90% of all sickness is managed. Such traditional public health activities as health promotion and disease prevention, and other healthenhancing interventions like road and environmental safety improvement, are also part of the system. Beyond the boundaries of this definition are those activities whose primary purpose is something other than health - education, for example - even if these activities have a secondary, health-enhancing benefit. Hence, the general education system is outside the boundaries, but specifically health-related education is included. So are actions intended chiefly to improve health indirectly by influencing how non-health systems function - for example, actions to increase girls' school enrolment or change the curriculum to make students better future caregivers and consumers of health care.

Health system scheme by WHO (2000)



Relative scores of health systems responsiveness elements, 1999 (WHO, 2000)

Figure 2.4 Relative scores of health system responsiveness elements, in 13 countries, 1999



All scores are normalized relative to the average overall country responsiveness score = 1.

A = autonomy, C = confidentiality, Ch = choice of provider or facility, D = dignity, P = promptness, Q = quality of basic amenities, S = access to social support networks, ROP = respect of persons, CLO = client orientation.

Health systems and welfare states typology (Arts, 2002)

- Health systems are closely related with overall social welfare strategy.
- Esping-Andersen's 3 types of welfare state are well known.

Table 1 An overview of typologies of welfare states

	Types of welfare states and their characteristics	Indicators/dimensions
Esping-Andersen (1990)	 Liberal: Low level of decommodification; market-differentiation of welfare Conservative: Moderate level of decommodification; social benefits mainly dependent on former contributions and status Social-democratic: High level of decommodification; universal benefits and high degree of benefit equality 	Decommodification Stratification
Leibfried (1992)	 Anglo-Saxon (Residual): Right to income transfers; welfare state as compensator of last resort and tight enforcer of work in the market place Bismarck (Institutional): Right to social security; welfare state as compensator of first resort and employer of last resort Scandinavian (Modern): Right to work for everyone; universalism; welfare state as employer of first resort and compensator of last resort Latin Rim (Rudimentary): Right to work and welfare proclaimed; welfare state as a semi-institutionalized promise 	Poverty, social insurance and poverty policy

Classification of welfare states by Arts (2002)

Table 2 Classification of countries according to seven typologies

			Type		
	I	II	III	IV	V
Esping-Andersen (Decommodification)	Liberal	Conservative	Social-democratic		
	 Australia 	• Italy	 Austria 		
	• Canada	• Japan	Belgium		
	 United States 	France	 Netherlands 		
	 New Zealand 	• Germany	 Denmark 		
	 Ireland 	 Finland 	 Norway 		
	 United Kingdom 	 Switzerland 	• <u>Sweden</u>		
Leibfried	Anglo-Saxon	Bismarck	Scandinavian	Latin Rim	
	• United States	• Germany	• Sweden	• Spain	
	Australia	Austria	• Norway	 Portugal 	
	 New Zealand 		 Finland 	• Greece	
	 United Kingdom 		 Denmark 	• <u>Italy</u>	
				 France 	
Castles & Mitchell	Liberal	Conservative	Non-Right Hegemony		Radical
	• Ireland	• West-Germany	Belgium		• Australia
	Japan	Italy	Denmark		 New Zealand
	 Switzerland 	 Netherlands 	• Norway		 United Kingdom
	 United States 		• Sweden		120 (0.00) 310 M

Coverage of health services by social health insurance schemes (Polikowski, 2002)

Health services covered in all six countries	Controversial health services	Countries not covering the controversial service ^b
Medical care Hospital care Outpatient care Medical psychotherapy Rehabilitation services Selected preventive services Maternity services Outpatient physiotherapy Outpatient speech therapy Prescription drugs Laboratory tests and investigations Therapeutic aids and appliances Nursing home care Home care Transport Services abroad	Dental care Chiropractic Non-medical psychotherapy Outpatient dietary advice Outpatient ergotherapy (occupational therapy) Spas (balneotherapy) Home help Visual aids	CH, IL F, IL, LUX, NL CH D, F, LUX, NL F NL CH, F NL

^aFrance (F), Germany (D), Israel (IL), Luxembourg (LUX), Netherlands (NL), Switzerland (CH).

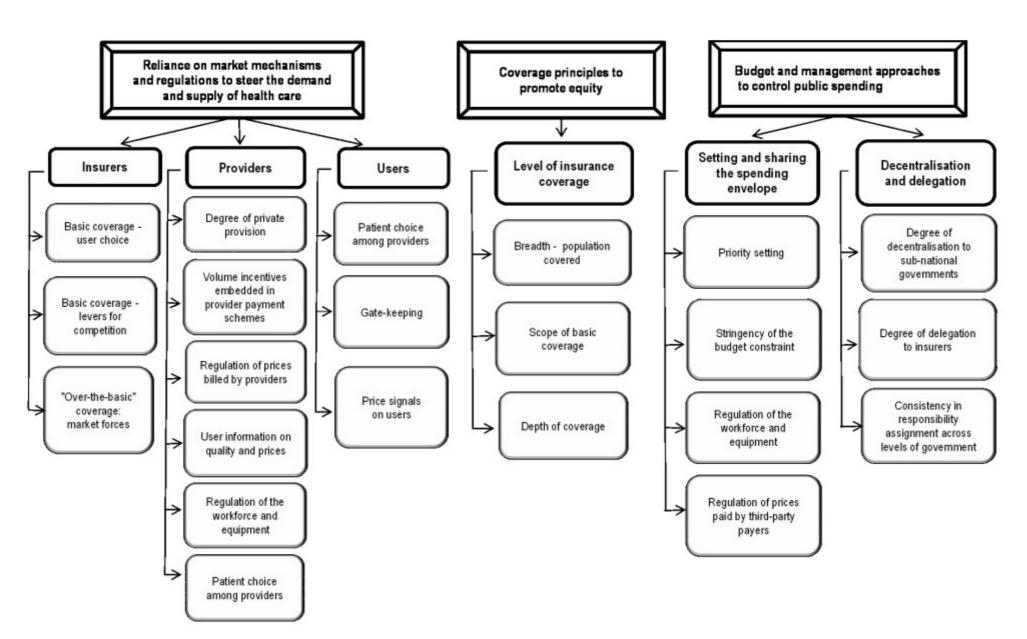
^bOr providing coverage in very restricted circumstances.

Country-specific health services (Polikowski, 2002)

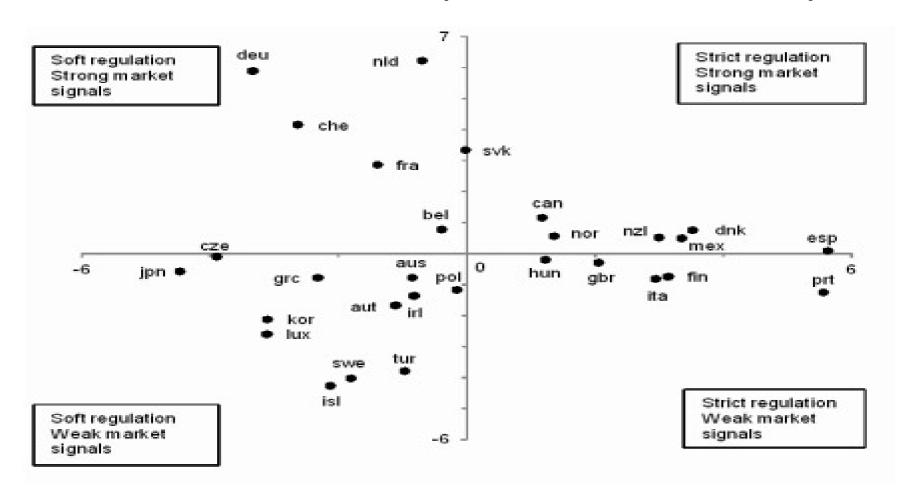
Country	Services covered in only one country	Services covered in all countries but one
Switzerland	Multiple sleep latency test, maintenance of wakefulness test, actigraphy Play and paint therapy with children Psychodrama	Heart–lung transplantation and pancreas transplantation alone Penile implants and revascularisation as surgical treatments for erectile impotence Artificial insemination (except for cervical sterility) In vitro fertilization with transfer of the embryo
France	Treatment of obesity by intragastric balloon Hip protectors to prevent hip fractures	Breath test with natural ¹³ C for assessment of Helicobacter pylori elimination Telemetric electrocardiogram recording Telephone supervision of patients with pacemaker Percutaneous peripheral perfusion of limbs (chemotherapy) with hyperthermia for treatment of malignancies Sterilisation of the spouse of a female patient Surgical correction of anisometropia Ultrasonic aerosols Transcutaneous electroneurostimulation Bone density measurement
Germany	Omentectomy in surgery for obesity ^b Electroneuromodulation of sacral roots in treatment of urinary incontinence	Non-surgical removal of endometrium Embolisation of facial haemangiomas Laser treatment of telangiectatic naevus and of condylomata acuminata
Luxembourg	Allogeneic grafting of a cultured human skin equivalent Intra-articular injection of an artificial lubricant in treatment of osteoarthritis Keratotomy with excimer laser for myopia	Haemodialysis at home Enteral tube feeding and parenteral nutrition at home Insulin pump for continuous infusion Rehabilitation treatment of cardiopathy Curative resectomy of epileptic foci
Israel	Climatic therapy in the Dead Sea In vitro fertilization for single parent mothers	Cryoneurolysis Orthoptic treatment Positron emission tomography
^a Abstracted from	n the explicit component of the Swiss catalogue ('particular services').	

^aAbstracted from the explicit component of the Swiss catalogue ('particular services'). ^bMedical treatment is not covered.

Tree structures for indicators on health policies and institutions (Journard, 2010)



Classification of countries by 2 principal components (Journard, 2010)



- The axes of the chart correspond to the first two factors of the PCA, i.e. those that explain the greatest part
 of the cross-country variance of the policy instruments. The values on the horizontal (resp. vertical) axis
 correspond to the correlation coefficients with the first (resp. second) factor of the PCA.
- The values on the horizontal axis (resp. vertical) correspond to weighted averages of the policy instruments, the weights being determined by the eigenvector associated with the first (resp. second) factor of the PCA. Source: OECD Survey on Health Systems Characteristics 2008-09.

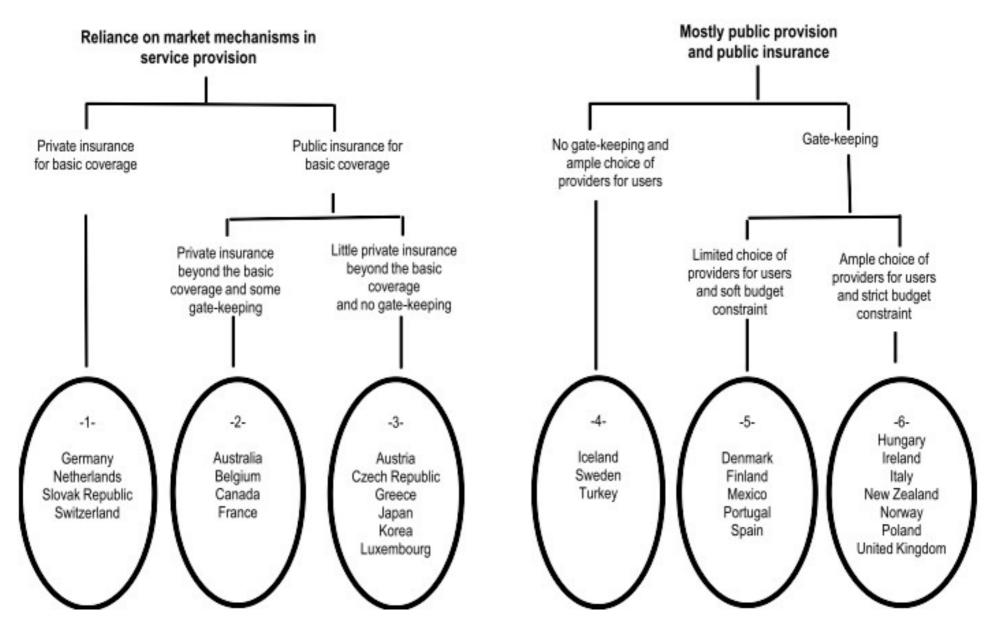
6 healthcare models (Journard, 2010)

- 5. A key contribution of this paper is to provide an empirical characterisation of health care systems, which goes beyond classifications based on a few institutional features and recognises the complexity of health institutions and complementarities across them.
 - Using cluster analysis, six groups of countries sharing broadly similar institutions have been identified (Table 1): one group of countries relies extensively on market mechanisms in regulating both insurance coverage and service provision; two groups are characterised by public basic insurance coverage and extensive market mechanisms in regulating provision, but differentiated by the use of gate-keeping arrangements and the degree of reliance on private health insurance to cover expenses beyond the basic package; a group where the rules provide patients with choice among providers, with no gate-keeping but extremely limited private supply; and two groups of heavily regulated public systems, separated by differing degrees of the stringency of gate-keeping arrangements and of the budget constraint. Sensitivity analysis shows that the clusters identified are fairly robust.

Table 1. Groups of countries sharing broadly similar institutions

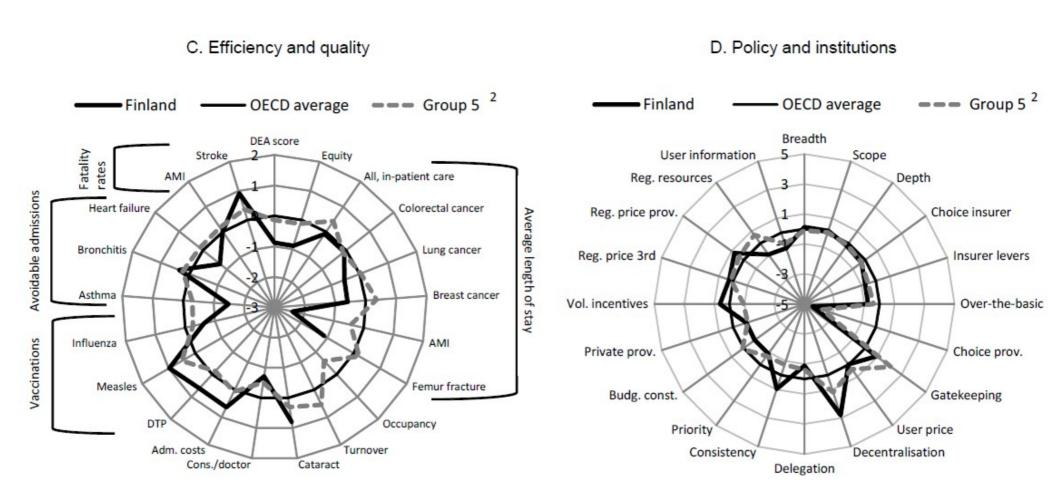
Group 1	Germany, Netherlands, Slovak Republic, Switzerland		
Group 2	Australia, Belgium, Canada, France		
Group 3	Austria, Czech Republic, Greece, Japan, Korea, Luxembourg		
Group 4	Iceland, Sweden, Turkey		
Group 5	Denmark, Finland, Mexico, Portugal, Spain		
Group 6	Hungary, Ireland, Italy, New Zealand, Norway, Poland, United Kingdom		

6 healthcare models shown as tree structure (Joumard, 2010)



Country profile as 2 radarcharts

Finland



Note: Country groups have been determined by a cluster analysis performed on policy and institutional indicators. In Panels A and C, data points outside the average circle indicate that the group or the country under scrutiny performs better than the OECD average. In Panels B and D, data points outside the average circle indicate that the level of the variable for the group or the country under scrutiny is higher than the average OECD country. In Panels A and C, data represent the deviation from the OECD average and are expressed in number of standard deviations. In Panels B and D, data shown are simple deviations from the OECD average. Each indicator is defined in Annex 3.

- 1. Group 2: Australia, Belgium, Canada, France
- Group 5: Denmark, Finland, Mexico, Portugal, Spain

Evaluating health systems quality in relation to SDGs

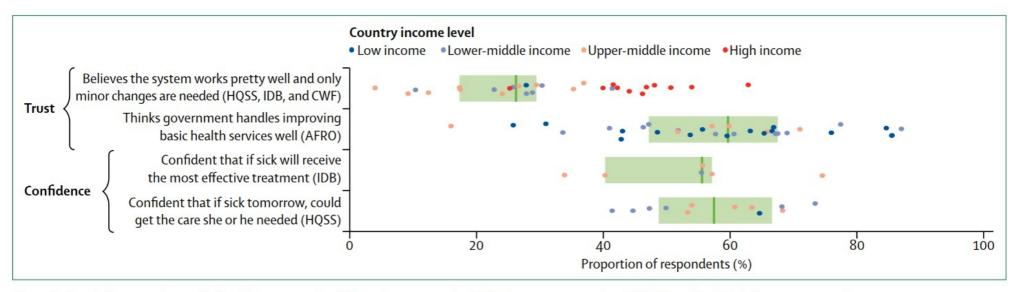


Figure 7: Confidence and trust in health systems in 45 low-income and middle-income countries (LMICs) and 11 high-income countries

Dots represent country-specific means, vertical bars indicate median performance across countries, and boxes delineate the IQR. High-income countries do not contribute to the illustrated medians. Data are from the surveys indicated. AFRO=Afrobarometer survey done in 34 African countries (2011–13). HQSS=Commission-led internet survey done in 12 LMICs (2017). IDB=nationally representative phone survey on primary care access, use, and quality done by the Inter-American Development Bank in six Latin-American and Caribbean LMICs (2013). CWF=International Health Policy Survey done by the Commonwealth Fund in 11 high-income countries (2013). Indicators are defined in appendix 1; country specific means are shown in appendix 2.

Source: Kruk ME et al. 2018. "High-Quality Health Systems in the Sustainable Development Goals Era: Time for a Revolution." The Lancet Global Health 6 (11): e1196–1252. https://doi.org/10.1016/S2214-109X(18)30386-3.

Terms and indicators for national health systems quality

Box 1. Intermediary objectives of national health policies, plans and strategies

Quality

Health-care quality is the extent to which health services provided to individuals and patient populations improve desired health outcomes, consistent with current professional knowledge.⁷

Equity

Equity in health is a measure of the degree to which health policies can fairly distribute well-being in the population. It can also refer to the absence of systematic or remediable differences in health status or access to health care.8

Efficiency

Efficiency refers to the capacity to produce maximum output for a given input.8

Accountability

Accountability results from processes in the health system that ensure health-care actors to take responsibility for what they are obliged to do and are answerable for their actions.

Resilience

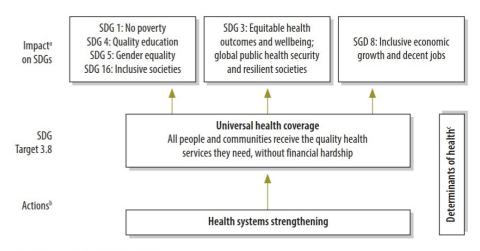
Health system resilience is the capacity of health-care actors,^a institutions and populations to prepare for and respond to crises, maintain core functions in time of crisis; and, informed by lessons learnt during the crisis, reorganize if needed.⁹

Sustainability

Sustainability refers to the potential for maintaining beneficial outcomes for an agreed period of time at an acceptable level of resource commitment.⁸

^a Health-care actors are individuals or groups with an interest in the health system, including patients and their families, nurses, physicians, laboratorial technical staff, and other external entities such as regulators, insurance companies and health-care organizations.

Fig. 1. How health system strengthening contributes to sustainable development goals through universal health coverage



SDG: sustainable development goal.

- ^a A health impact can be positive or negative. A positive impact is an effect which contributes to good health or improvement in health status. A negative impact causes or contributes to ill health.⁸
- Action refers to interventions that aim at strengthening a health system. Whether people are healthy or not, is determined by their circumstances and environment. The determinants of health include the social and economic environment, the physical environment, and the person's individual characteristics and behaviours.¹⁰

Source: Kieny MP et al. 2017. "Strengthening Health Systems for Universal Health Coverage and Sustainable Development." Bulletin of the World Health Organization 95 (7): 537–39. https://doi.org/10.2471/BLT.16.187476.

Assignment for 17 June 2020

- Please select one country.
- Investigate the health/medical care system, including various aspects such as finance and insurance, planning, human resources, and so on.
- Summarize the system into one page handout.
- Explain it within 15-20 minutes with discussion.